

Update from the Fusion Prototypic Neutron Source Workshop

Presented to:

Fusion Energy Sciences Advisory Committee

Phil Ferguson December 6, 2018

ORNL is managed by UT-Battelle, LLC for the US Department of Energy



Outline

- FES guidance
- Review of international concepts
- US background
- Workshop summary



Language from the FY 2019 Budget Request

 "FES will initiate a study to evaluate options for a neutron source that will test materials in fusion-relevant environments."

 "A study will be initiated to evaluate options for a neutron source to test materials in fusion-relevant environments."





Primary Considerations (presented at the workshop by FES)

- Energy Spectrum
- Irradiation Volume
- Fluence/Damage per Year
- Cost (including all necessary infrastructure)
- Timing
- Risk



Neutron sources and IFMIF Have been evolving for >40 years

- 1975-1984: IFMIF concept evolved from the US FMIT project
- 1988-1992: IEA Collaboration Project
- 1994: IFMIF adopted by international community as reference concept
- 1994-2003: Conceptual Design and Key Element technology phases
- 2007-present: EU/Japan Engineering Validation and Engineering Design Activities (EVEDA)



Rationale for DONES

- The full capabilities of IFMIF will be required to support the engineering design requirements for the EU program full DEMO
- A scaled-down version (Demo-Oriented Neutron Source) is proposed to support the material database to support design and licensing of the phase1 early DEMO
- Overcomes problems with heavy financial cost of IFMIF and also planned deployment schedule too long to support full DEMO
- Planned irradiation program focus is on data on RAFMs in the 20-30 dpa regime; capability for irradiation testing of W alloys also under development



Main characteristics of DONES

- Single 125 mA, 40-MeV deuteron accelerator with 10 cm x 5 cm beam footprint producing 50% IFMIF neutron flux and coupled to a single High Flux Test Module (HFTM)
- Specimen encapsulation, temperature measurement and control characteristic of IFMIF
- Utilizes validated IFMIF plant components and retains the potential for future conversion to the full-scale IFMIF



Summary of DONES irradiation conditions

- Central 4 x3 irradiation rigs provide highest quality conditions
- 12-25 dpa/fpy in a volume of ~300 cc (500-800 specimens)
- He production ~13 appm/dpa
- H production ~53 appm/dpa
- Specimen temperature range 250-550C; temperature control +/- 3% of K temp.
- Specimen in central regions with high volumetric heating encapsulated in Na
- Flux gradients; 20-25% difference in dpa per cm of specimen



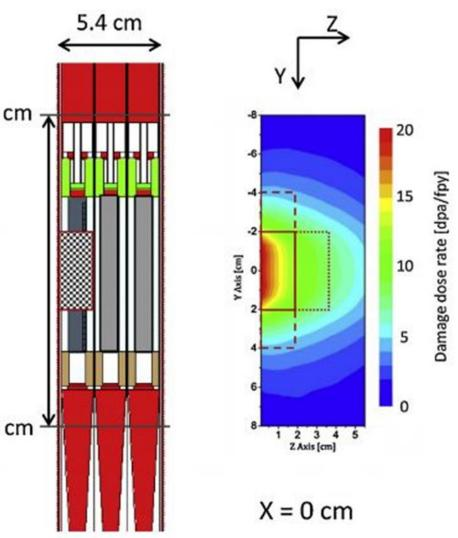
Early Neutron Source (ENS): a lower cost concept considered by the EU

• LEFT: central area of HVTM front rig (hatched)

 RIGHT: damage rate map; front rig region(dashed), central area(full), middle rig region (dotted)

R.Heidinger et al. Fus .Eng. Des. 89 (2014) 2136





Main characteristics of ENS concept

- Utilizes a single 26.5 MeV accelerator with a beam footprint of 10 cm x 3 cm
- The payload is concentrated in the mid- region of the 2 central compartments of the IFMIF-HFTM
- Specimen encapsulation temperature measurement and control are the same as IFMIF

- Damage parameters:
 - 8-11dpa /fpy in a volume of ~ 75 cm³ (~80 specimens)
 - He production 8-11 appm/dpa



Japan is also evaluating IFMIF-based options

	DONES	A-FNS-26MeV	A-FNS-9MeV
Neutron flux (cm ⁻² s ⁻¹)	5.9 X 10 ¹⁴	3.8 X 10 ¹⁴	4.8 X 10 ¹³
DPA/fpy	25	14	1.5
He production (appm/fpy)	3.1 X 10 ²	1.2×10^2	6.6 X 10 ⁰
He-prod./dpa	12	8.5	4.4
H production (appm/fpy)	1.4 X 10 ³	5.6 X 10 ²	3.4 X 10 ¹
Nuclear heating (W/g)	1.7	0.9	0.0064

*fpy: full power year

T. Nishitani et al., Fus. Sci. Tech. 68 (2015) 326



11



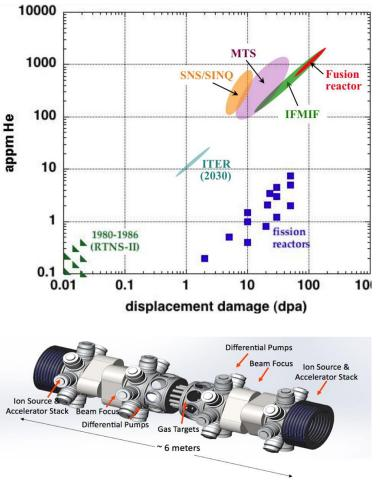
China is working on high-intensity neutron generators

- HINEG-1 produces 6.4 x 10^{12} n/s; RTNS-II achieved > 3 x 10^{13} n/s
 - Designed and proposed concepts:
 - HINEG-II 10¹⁵ 10¹⁶ n/s
 - HINEG-III > 10¹⁸ n/s
 - No information available on the schedule for China's advanced concepts
- BISOL-MAINS advanced neutron source
 - D-Li source for Multi-Aimed Intense Neutron Source
 - BISOL Beijing Isotope-Separation-On-Line Neutron-Rich Beam Facility
 - Phased approach proposed
 - Phase-I (2026-2028): 40 MeV x 10 mA, ~1015 n/s, >8 dpa-steel x 12 cm3
 - 20 mA in Phase-II (~2030), 50 mA in Phase-III ("203?")



US scientists have been considering fusion prototypic neutron source possibilities for some time

- High displacement rate irradiations have been carried out in HFIR for decades
- A neutron source with the correct energy spectrum, producing gas synergistically with displacements, is needed to understand materials damage mechanisms
- IFMIF has been discussed for decades
- DONES/AFNS are the latest versions, with reduced scope but still costing hundreds of millions of dollars
- It is time to consider near term, moderate cost options to DONES/AFNS to provide understanding now
 - Phoenix Nuclear Labs has a proposal for a DT neutron generator
 - Spallation sources can provide low displacement data



Phoenix Nuclear Labs neutron generator concept



Fusion Prototypic Neutron Source

- Initial discussions between the Virtual Laboratory for Technology (VLT) and FES led to language being inserted into the FY19 budget
- The VLT helped FES organize a workshop around the topic
- 33 members of the US fusion materials community, the VLT, and private industry met August 20-22, 2018, and discussed the possibility of the US developing a Fusion Prototypic Neutron Source (FPNS)
- Initial discussion indicated that the source would be a potential intermediate step to IFMIF/DONES/AFNS
 - The source must be "near term" and of moderate cost
 - The goal is to advance the scientific understanding of fusion neutron damage in prospective structural and blanket materials



Experimental questions that a FPNS could help answer (Workshop presentation by S. Zinkle)

- Low temperature phenomena: Hardening and embrittlement
 - Major effects observed in ferritic steels for C_{He} >500 appm
 - Due to increased matrix hardening and weakening of grain boundaries?
- Medium temperature phenomena: Cavity swelling
 - Major effects observed in austenitic steels for $\rm C_{He}{>}100$ appm; ferritic steels for $\rm C_{He}{>}500$ appm?
 - Synergistic effects for H & He?
- High temperature phenomena: High temperature He embrittlement of grain boundaries
 - Major effects observed in austenitic steels for C_{He}>1-100 appm; ferritic steels C_{He}>500 appm? (poorly understood)
- H trapping in cavities at intermediate temperatures can be an important safety issue for DT fusion energy systems

Modeling & simulation needs that may be addressed by a FPNS (Workshop presentation by B. Wirth)

- Significant development and recent successes in applying multiscale materials modeling that "begins" to converge with experimental observations of:
 - Displacement cascade evolution & defect production in BCC materials that does not substantially depend on neutron energy spectrum
 - Lack of temperature dependence of prismatic loop density with irradiation temperature in ferritic/martensitic steels & ability of temperature shift to compensate for dose rate effects at low T;
 - <100> versus <111> prismatic loop populations in FeCrAl alloys;
 - The intrinsic bias of small vacancy cavities for absorbing (self)-interstitials has been revealed thru atomistic modeling and has significant impact on cavity nucleation & void swelling in Fe-based alloys; and
 - The impact of transmutants on defect evolution in tungsten
- But many challenges remain

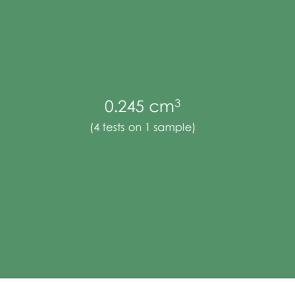
Success in reducing sample size relaxes constraints on the source design

- Small specimens don't mean limited engineering or science
 - Combining modern materials science enables the determination of engineering data, mechanics data, and microstructure data resulting in effective determination of materials performance
 - Many factors need to be considered:
 - Radiation facility requirements
 - Hot cell facility requirements
 - Shipping/handling requirements
 - Many others...

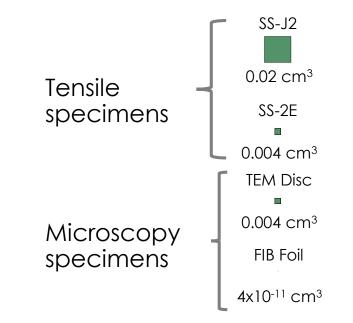
CAK RIDGE

National Laboratory

More data from the same sample volume



Fracture toughness specimen



M4-PCCVN

Workshop attendee stance on IFMIF

- Workshop attendees were polled as to their involvement with IFMIF or an IFMIF predecessor
 - Richard Nygren won the prize, starting work in 1977 (FMIT)
- There was universal concern as to when IFMIF/DONES would be constructed
- It was also noted that the goal of IFMIF is to provide the engineering database for a DEMO facility
 - Preferably this step would be preceded by a materials science facility
 - The US program aims to fill this need, possibly providing information to guide the design of the next US facility and IFMIF
- The point of a near term, moderate cost neutron source would be complimentary to IFMIF, not a replacement for IFMIF

FPNS parameter space

- After two days of presentations focused on materials issues, but also covering other needs for a fusion neutron source, a consensus was reached that <u>a fusion</u> prototypic neutron source (FPNS) would be a significant benefit to the US program
- For a FPNS to have maximum impact, a set of source characteristics were specified:
 - 8-11 dpa/CY in the high flux zone
 - ~10 appm He/dpa in Fe
 - $\geq 50 \text{ cm}^3$ in the high flux zone
 - 300 1000 °C, with three independent temperature zones actively monitored and controlled
 - Flux gradient ≤ 20%/cm in the plane of the sample
 - can be greater traveling away from the neutron source
- Note that these characteristics are similar to the European Early Neutron Source (ENS) which was considered but not pursued



Workshop follow up

- Distribute presentations from the VLT website
- Create a short (3-4 page) summary of the meeting
- Identify concepts/institutions that may have interest in participating in the FPNS concept discussion
- Start (continue) information gathering on neutron source concepts
 - Both FES and the VLT members
- Position FES to pursue CD-0 in FY19 should they choose this path



Summary

- Fusion neutron sources have been an identified need and topic of research, both in the US and internationally, for more than four decades (going on five...)
- Current large international activities are focused on generating the materials design database for DEMO
 - Some Chinese and Japanese options have different goals
- The US program has identified a gap that can be filled with a near term, moderate cost neutron source for materials science studies
 - Experimental and modeling & simulation needs have been identified
- Efforts are underway to support a CD-0 process should FES decide to pursue

